

INVESTMENT COMMITTEE MINUTES

05 August 2021

Managers of the Committee



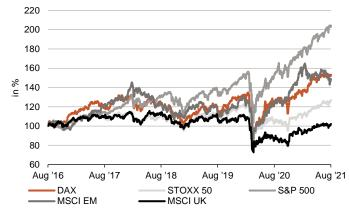
Prof Dr Bernd Meyer Chief Investment Strategist Chairman



Dr Holger Schmieding Chief Economist, Vice Chairman

The Committee Members are listed in the notes.

Development of selected equity indices



Source: Bloomberg, 04/08/2016 - 04/08/2021.

Most important assessments at a glance

Economics	 The recovery continues. Thanks to vaccinations, health systems should no longer be stretched to their limits. Consumers have pent-up demand, companies want to invest, politicians are supporting - already there are some bottlenecks. Inflation returned more dynamically with the upswing - central banks will tighten policy cautiously.
Equities	 Equity markets rose for the 6th month in a row. Earnings and economic development supported. Asia with difficulties. Reflation trade is not dead but is losing momentum. Cyclical and growth equities developed positively. We think there is limited upside potential and have taken a balanced position with only a slight overweight in equities.
Bonds	 Recently yields have fallen significantly. The room for more downside is now limited, which increases the risk of rising rates. Growth concerns have caused spreads on high-yield and emerging market bonds to rise moderately. We are underweight bonds and focus on credit risk and off-benchmark themes. Duration: short.
Commodities	 The gold price has moved sideways despite the fall in real interest rates. Growth concerns could increase demand again. Crude oil had a volatile month but is expected to rise again as supply tightens and the economy recovers. Industrial metals have recently gained in value again. We think there is more upside than downside in a strong economy.
Currencies	 EUR/USD: The Fed is helping the dollar to new strength. Loose ECB policy weighs on the euro. The UK pound has gains slightly against the euro again. Is the Bank of England giving the pound a further tailwind? The Swiss franc is taking wing again. The losses against the euro from the first quarter have now been more than made up.

Current market commentary

The strength in the equity markets continues. July was the sixth month in a row in which the S&P 500 and the STOXX Europe 600 rose. In addition to expansionary monetary and fiscal policies, investors have recently been persuaded by better-thanexpected corporate earnings on average. However, not all markets have risen. Asian equity markets in particular were weighed down by Covid-19 concerns, economic disappointments and regulatory uncertainty in China. In terms of investment styles, growth and cyclical stocks in Europe in particular gained, while value stocks moved sideways. The reflation trade is not dead but has lost momentum. Looking ahead, we remain optimistic about equities, but we believe the upside in the coming months is limited as much of the upside is already priced in. Moreover, August tends to be a bad month for equities historically. Consequently, we are only slightly overweight in equities and have a balanced position within the asset class.

Yields on safe haven government bonds have fallen significantly in recent weeks, which should limit the future drop considerably. Currently, both 10-year German government bonds and US government bonds are yielding close to their levels at the beginning of the year. At that time, however, the economic recovery and the inflation trend were still clearly below the current dynamic. Fundamentally, the development of yields is difficult to explain and the bond market thus paints a different picture than the stock market. We expect yields to rise in the medium term. Duration should therefore be kept short. Spreads on corporate bonds are at historically low levels, even though they have risen somewhat recently, especially on high-yield bonds. We continue to favour credit risk but are becoming increasingly cautious.

Gold was unable to gain despite the fall in real interest rates. We remain positive on crude oil, even though future developments are likely to remain volatile, as they were in July.



ECONOMICS

The economic traffic lights remain green; ECB presents result of its policy review.

The recovery of the global economy continues. The US has reached pre-crisis level, Europe will follow in Q4. Catch-up support of economy by consumers and businesses. Monetary and fiscal policy continue to support. Inflation dynamics are stronger than expected - but central banks will only tighten their policies cautiously.

- Strong recovery: Life has gradually returned to normal in the US. However, infection rates continue to rise. Expansionary monetary and fiscal policies have enabled a rapid return of GDP to pre-crisis levels. However, the inflation dynamic continues unabated. In June, the inflation rate rose to 5.4 % and core inflation to 4.5 %.
- The Eurozone is catching up: GDP data for the second quarter have surprised positively. The recovery is dynamic and is leading to supply bottlenecks in some places. Although the COVID-19 infection figures have shot up in some countries in the meantime, thanks to the success of the vaccination, the infection is not likely to lead to new hard lockdowns. Our economic outlook therefore remains positive. GDP is expected to return to pre-crisis levels in the fourth quarter of 2021.
- **UK test case:** The number of new infections has risen rapidly in UK since 23 May despite rapid progress in vaccination. In the meantime, however, the number of new infections is falling just as rapidly despite the complete removal of restrictions on 19 July. Since the risk groups seem to be well protected by vaccination, we do not currently expect the medical system to be pushed to its breaking point again as it was last winter.
- China remains robust for the time being thanks to its credit stimulus, despite significant long-term risks. Strong growth in key consumer countries is also supporting many other emerging markets. However, some, such as India, Brazil and Turkey, have damaged themselves by mishandling the pandemic.
- Inflation momentum likely to ease in the medium term: Special effects such as the return to a normal oil price and supply bottlenecks contribute to rising inflation rates. As the special effects fade out, however, the price climate will calm down again in 2022 with inflation at a good 1.5% in Germany and the eurozone. For the US, however, we also expect stronger upward pressure on prices in the medium term. The central banks are cautiously moving towards an exit from ultra-expansionary monetary policy. The Bank of England meeting on 5 August will provide further insight. The Fed could concretise its exit plans at the Jackson Hole conference on 26-28 August. The ECB is expected to slowly reduce bond purchases under the Pandemic Emergency Programme (PEPP) from the end of 2021.

The ECB has a new strategy: As a result of its latest strategy review, the ECB will pursue a symmetrical inflation target of 2% in future. In doing so, it emphasised that in future it wants to counter the danger of a slide below the effective interest rate floor particularly decisively. In addition, it will include the consequences of climate change in its considerations in the future.

GDP and inflation forecasts (%)

	GDP growth		Inflation		1	
%	2020	2021	2022	2020	2021	2022
100.0	-3.1	5.1	3.8			
24.5	-3.4	6.5	4.3	1.2	4.0	3.0
16.4	2.0	8.8	5.3	2.5	1.3	2.2
5.8	-4.7	3.3	2.2	0.0	0.1	0.7
3.3	-7.3	10.0	6.5			
5.9	-7.0	4.4	3.3			
24.4	-6.2	4.9	4.7			
15.3	-6.5	4.9	4.9	0.3	1.9	1.7
4.4	-4.9	3.1	5.0	0.4	2.7	1.6
3.1	-8.0	6.2	4.7	0.5	1.5	1.4
2.3	-8.9	5.9	4.8	-0.1	0.9	1.3
1.6	-10.8	5.8	6.9	-0.3	2.1	1.7
Europe						
3.2	-9.8	6.8	5.5	0.9	2.1	2.4
0.8	-2.7	3.5	2.8	-0.7	0.4	0.5
0.6	-2.9	3.6	3.4	0.5	1.7	1.3
1.9	-3.0	3.0	2.5	3.3	5.2	4.0
0.9	1.6	4.5	3.5	12.3	15.0	12.0
	100.0 24.5 16.4 5.8 3.3 5.9 24.4 15.3 4.4 3.1 2.3 1.6 Europe 3.2 0.8 0.6	% 2020 100.0 -3.1 24.5 -3.4 16.4 2.0 5.8 -4.7 3.3 -7.3 5.9 -7.0 24.4 -6.2 15.3 -6.5 4.4 -4.9 3.1 -8.0 2.3 -8.9 1.6 -10.8 Europe 3.2 -9.8 0.8 -2.7 0.6 -2.9	% 2020 2021 100.0 -3.1 5.1 24.5 -3.4 6.5 16.4 2.0 8.8 5.8 -4.7 3.3 3.3 -7.3 10.0 5.9 -7.0 4.4 24.4 -6.2 4.9 15.3 -6.5 4.9 4.4 -4.9 3.1 3.1 -8.0 6.2 2.3 -8.9 5.9 1.6 -10.8 5.8 Europe 3.2 -9.8 6.8 0.8 -2.7 3.5 0.6 -2.9 3.6	% 2020 2021 2022 100.0 -3.1 5.1 3.8 24.5 -3.4 6.5 4.3 16.4 2.0 8.8 5.3 5.8 -4.7 3.3 2.2 3.3 -7.3 10.0 6.5 5.9 -7.0 4.4 3.3 24.4 -6.2 4.9 4.7 15.3 -6.5 4.9 4.9 4.4 -4.9 3.1 5.0 3.1 -8.0 6.2 4.7 2.3 -8.9 5.9 4.8 1.6 -10.8 5.8 6.9 Europe 3.2 -9.8 6.8 5.5 0.8 -2.7 3.5 2.8 0.6 -2.9 3.6 3.4	% 2020 2021 2022 2020 100.0 -3.1 5.1 3.8 24.5 -3.4 6.5 4.3 1.2 16.4 2.0 8.8 5.3 2.5 5.8 -4.7 3.3 2.2 0.0 3.3 -7.3 10.0 6.5 5.9 -7.0 4.4 3.3 24.4 -6.2 4.9 4.7 15.3 -6.5 4.9 4.9 0.3 4.4 -4.9 3.1 5.0 0.4 3.1 -8.0 6.2 4.7 0.5 2.3 -8.9 5.9 4.8 -0.1 1.6 -10.8 5.8 6.9 -0.3 Europe 3.2 -9.8 6.8 5.5 0.9 0.8 -2.7 3.5 2.8 -0.7 0.6 -2.9 3.6 3.4 0.5	% 2020 2021 2022 2020 2021 100.0 -3.1 5.1 3.8 24.5 -3.4 6.5 4.3 1.2 4.0 16.4 2.0 8.8 5.3 2.5 1.3 5.8 -4.7 3.3 2.2 0.0 0.1 3.3 -7.3 10.0 6.5

Source: Berenberg

Eurozone business climate



Source: European Commission, 01/01/2011 - 31/07/2021.



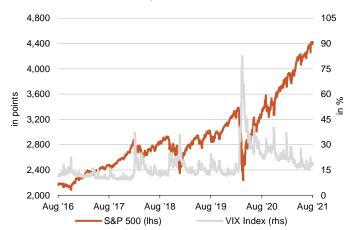
EQUITIES

Earning development supports the markets

Equity markets rose for the 6th month in a row. Earnings and economic development supported. Asia with difficulties. Reflation trades are not dead, but they are losing momentum. Cyclical, and growth equities developed positively. We think there is limited upside potential and have taken a balanced position with only a slight overweight in equities.

- Equity markets continued to perform well in July with the S&P 500 and STOXX Europe 600 indices posting their sixth consecutive monthly increase. In addition to macroeconomic support from monetary and fiscal policy, prices were also supported by better-than-expected earnings in the current Q2 reporting season. However, not all regions were able to gain in July. In Asia, Japan and China, among others, weakened as COVID-19 increasingly weighed again there, economic data disappointed and regulatory measures in China unsettled investors.
- Developments in investment styles were mixed. Although the reflation trade does not seem to be completely dead, it has been clearly neglected by investors in recent months. Investors increasingly believe that the peak in inflation and economic growth will come soon. Growth stocks in Europe thus gained over 3% in July, while value stocks only rose slightly. Cyclical stocks, on the other hand, gained over 2.5% and thus outperformed defensive stocks (+0.7%).
- Although the stock markets continued to rise in July, this was not entirely without fluctuations. We expect these to continue in the coming weeks. Historically, August was a rather difficult month for equities. In the medium term, however, we remain positive due to the positive economic and earnings development above the long-term trend.
- We are positioning ourselves with a slight overweight position in equities and remain balanced. The regional focus remains on Europe and the emerging markets.

Performance and volatility of the S&P 500 Index



Source: Bloomberg, 04/08/2016 - 04/08/2021.

Overview of equity markets (short/medium term)

Regions	Old	New
US	→	→
Europe	71	77
Emerging markets	7	71
Japan	71	→

As of 04/08/2021 ytd 1-year

	AS OF U4/U8/2U21	yta	1-year	3-year	P/E	טועומena yieia
DAX	15,692	+14.4%	+24.5%	+24.4%	14.8	2.8%
SMI	12,179	+16.9%	+23.4%	+46.2%	19.4	2.7%
MSCI UK	2,007	+13.2%	+22.2%	+2.4%	12.4	4.2%
EURO STOXX 50	4,145	+19.1%	+30.5%	+30.0%	17.9	2.7%
STOXX EUROPE 50	8,683	+18.0%	+24.1%	+25.2%	16.6	3.2%
S&P 500	4,403	+18.2%	+35.2%	+63.7%	22.1	1.4%
MSCI Em. Markets	1,304	+2.3%	+22.3%	+31.2%	13.6	2.6%



BONDS

Yields have little room to move downwards

Yields have fallen significantly recently. The room for more downside is now limited, which increases the risk of rising rates. Growth concerns have caused spreads on high-yield and emerging market bonds to rise moderately. We are underweight bonds and focus on credit risk and off-benchmark themes. Duration: short.

- Yields on European government bonds have recently fallen significantly and seem to have decoupled from fundamentals. With significantly higher inflation and continued positive economic development, rising yields should again be inevitable in the medium term. With yields at around -0.5% on 10-year German government bonds, we view the way down as limited. The risks of rising yields thus clearly outweigh the hedging advantages of government bonds.
- The picture is similar for US government bonds. The yield has
 fallen by over 20bp in recent weeks to below 1.2%, a level last
 recorded at the beginning of the year. As then, we consider the
 current yield level unsustainable in view of the current economic
 development and think interest rates will rise in the medium term.
- Starting from very low spread levels, spreads have risen moderately in the last four weeks amid increased market volatility due to growth concerns, especially for high-yield and emerging market bonds. The USD high yield bonds spread widened by over 25bp. While we continue to favour credit over interest rate risk, we are becoming increasingly cautious here as well. In EUR-IG corporate bonds, however, spreads have declined slightly thanks to low summer new issues and ECB purchases. Price gains are thus becoming increasingly difficult, which puts the focus on carry. In emerging market bonds, we like local currency bonds from a cyclical perspective and higher interest rates, as well as high-yield hard currency bonds.
- We are underweight bonds: We maintain our focus on corporate and emerging market bonds and keep duration short.

Yields on 10-year government bonds



Source: Bloomberg, 04/08/2016 - 04/08/2021.

Overview of bond markets (short/medium term)

Orientation	Old	New
Duration	Short	Short
Government bonds	7	7
Corporate bonds	→	→
High-yield bonds	71	77
Emerging market bonds	7	7

Yields (10-year)	Old	New
Germany	7	77
UK	7	77
US	71	77

Performance in index currency

	As of 04/08/2021	ytd	1-year	3-year
Government bonds (iBOXX Europe Sovereigns Eurozone)	261.13	-0.9%	+0.6%	+12.2%
Covered bonds (iBOXX Euro Germany Covered)	206.67	-0.4%	-0.1%	+4.1%
Corporate bonds (iBOXX Euro Liquid Corporates 100 Non-Financials)	164.57	+0.9%	+2.6%	+8.8%
Financial bonds (iBOXX Euro Liquid Corporates 100 Financials)	162.20	+0.5%	+2.0%	+6.9%
Emerging market bonds (Bloomberg Barclays EM USD Aggregate TR Index Unhedged)	1,287.86	-0.0%	+3.3%	+20.5%
High-yield bonds (Bloomberg Barclays Global High Yield Total Return Index, USD)	1,547.91	+2.2%	+9.5%	+19.5%



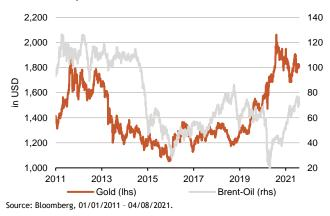
COMMODITIES

Gold decoupled from real interest rates

Gold moved sideways despite falling real interest rates. Crude oil had a volatile month but the outlook is positive. Industrial metals remain in demand due to strong economies.

- The gold price has hardly moved recently, although real
 interest rates are at record lows. Investors probably consider
 this situation unsustainable and are pricing in rising interest
 rates. Demand for gold could increase again if growth worries
 arise. There is still downside risk, but it is limited.
- The crude oil price briefly fell below the 70 USD mark last month due to supply expansions and delta spread fears. However, the sell-off was primarily caused by speculative investors. Fundamentally, we continue to think there is potential in crude oil, especially with a recovery in the Asian economy and a continued supply shortage.
- Industrial metal prices have also recently benefited from
 the strong economy and were able to make further gains. Despite the strong development so far, we believe that the
 downside should be limited in a good economic situation and
 that the upside has not yet been fully exhausted.

Price development



Overview of commodities (short/medium term)	Old	New
Gold	71	→
Oil (Brent)	71	7

		Performance			
	As of 04/08/2021	ytd	1-year	3-year	
Gold USD/ounce	1,812	-4.6%	-10.3%	+49.1%	
Silver USD/ounce	25.4	-3.9%	-2.4%	+64.6%	
Copper USD/pound	433.3	+23.1%	+49.7%	+56.8%	
Brent USD/bbl	70.38	+35.9%	+58.4%	-3.9%	

CURRENCIES

Euro/US dollar exchange rate remains below 1.20

EUR/USD: US central bank and ECB in focus. GBP/EUR rises again. Will BoE end bond purchases? Swiss franc regains its former strength.

- EUR/USD: The Euro remains under slight pressure against the US dollar. The prospect of the Fed's exit from its ultra-expansive monetary policy has strengthened the US dollar at least temporarily. In addition, the ECB's new monetary policy strategy has given it the flexibility to continue its extremely expansionary monetary policy for longer. Strategically, the ECB is moving a little bit in the direction of US monetary policy, which does not help the euro. However, we expect a somewhat tighter monetary policy from the ECB than it itself is currently holding out for. The EUR/USD exchange rate should recover if this view prevails in the market.
- **EUR/GBP:** The pound had a strong first quarter. In the second quarter, it tended to move sideways. Recently, however, the British currency was able to gain slightly again. Will the Bank of England provide additional impetus with an earlier end to its purchase programme?

Exchange rates



Overview of currencies (short/medium term)	Old	New
EUR/USD Euro/US dollar	71	71
EUR/CHF Euro/Swiss franc	\Rightarrow	77
EUR/GBP Euro/Sterling	\rightarrow	→
EUR/JPY Euro/Japanese yen	→	77

		Performance			
	As of 04/08/2021	ytd	1-year	3-year	
EUR/USD	1.18	-3.1%	+0.3%	+2.3%	
EUR/CHF	1.07	-0.8%	-0.4%	-6.7%	
EUR/GBP	0.85	-4.6%	-5.6%	-4.2%	
EUR/JPY	129.60	+2.7%	+3.9%	+0.7%	



IMPORTANT NOTES

Members of the Investment Committee

Prof Dr Bernd Meyer | Chief Investment Strategist, Chairman
Dr Holger Schmieding | Chief Economist, Vice-Chairman
Matthias Born | Head Portfolio Management Equities, European Equities
Ulrich Urbahn | Head Multi Asset Strategy & Research
Oliver Brunner | Co-Head Portfolio Management Multi Asset
Ansgar Nolte | Co-Head Portfolio Management Multi Asset

Torsten Ziegler | Equities
Christoph Mäder | Bonds
Ludwig Kemper | Commodities
Marco Höchst | Commodities
Karsten Schneider | Multi Asset Strategist, Minutes

Disclaimer

This document is a marketing communication. This information and references to issuers, financial instruments or financial products do not constitute an investment strategy recommendation pursuant to Article 3 (1) No. 34 Regulation (EU) No 596/2014 on market abuse (market abuse regulation) nor an investment recommendations pursuant to Article 3 (1) No. 35 Regulation (EU) No 596/2014, both provisions in connection with section 85 (1) of the German Securities Trading Act (WpHG). As a marketing communication this document does not meet all legal requirements to warrant the objectivity of investment recommendations and investment strategy recommendations and is not subject to the ban on trading prior to the publication of investment recommendations and investment strategy recommendations.

This document is intended to give you an opportunity to form your own view of an investment. However, it does not replace a legal, tax or individual financial advice. Your investment objectives and your personal and financial circumstances were not taken into account. We therefore expressly point out that this information does not constitute individual investment advice. Any products or securities described may not be available for purchase in all countries or only in certain investor categories. This information may only be distributed within the framework of applicable law and in particular not to citizens of the USA or persons resident in the USA. The statements made herein have not been audited by any external party, particularly not by an independent auditing firm.

In the case of investment funds, you should always make an investment decision on the basis of the sales documents (key investor document, sales prospectus, current annual, if applicable, semi-annual report), which contain detailed information on the opportunities and risks of the relevant fund. In the case of securities for which a securities prospectus is

available, investment decisions should always be made on the basis of the securities prospectus, which contains detailed information on the opportunities and risks of this financial instrument, otherwise at least on the basis of the product information document. All the aforementioned documents can be obtained from Joh. Berenberg, Gossler & Co. KG (Berenberg), Neuer Jungfernstieg 20, 20354 Hamburg, Germany, free of charge. The fund sales documents and the product information sheets for other securities are available via a download portal using the pass-"berenberg" word the Internet https://docman.vwd.com/portal/berenberg/ index.html. The sales documents of the funds can also be requested from the respective investment management company. We will be pleased to provide you with the specific address details upon request.

The statements contained in this document are based either on the company's own sources or on publicly accessible third-party sources, and reflect the status of information as of the date of preparation of the presentation stated below. Subsequent changes cannot be taken into account in this document. The information given can become incorrect due to the passage of time and/or as a result of legal, political, economic or other changes. We do not assume responsibility to indicate such changes and/or to publish an updated document.

Past performance, simulations and forecasts are not a reliable indicator of future performance and custody fees may occur which can reduce overall performance. Please refer to the online glossary at www.berenberg.de/glossar for definitions of the technical terms used in this document.

Date: 05 August 2021

Joh. Berenberg, Gossler & Co. KG Neuer Jungfernstieg 20 20354 Hamburg Telephone +49 40 350 60-0 www.berenberg.de MultiAssetStrategyResearch@berenberg.de